# **International Journal of Current Advanced Research**

ISSN: O: 2319-6475, ISSN: P: 2319-6505, Impact Factor: 6.614

Available Online at www.journalijcar.org

Volume 8; Issue 03 (D); March 2019; Page No.17791-17793

DOI: http://dx.doi.org/10.24327/ijcar.2019.17793.3386



# EFFICACY OF ULIPRISTAL FOR TREATMENT OF WOMEN WITH SYMPTOMATIC UTERINE FIBROIDS

# Anita Kant, Arti Sharma, Amrita Kaul, Usha Priyambada, and Divya Kant

Department of Obstetrics and Gynaecology, Asian Institute of medical sciences, Faridabad Pharmacy, 121002

#### ARTICLE INFO

#### Article History:

Received 13<sup>th</sup> December, 2018 Received in revised form 11<sup>th</sup> January, 2019 Accepted 8<sup>th</sup> February, 2019 Published online 28<sup>th</sup> March, 2019

#### Key words:

uterine fibroid.leiomyomas.ulipristal acetate.

### ABSTRACT

Uterine fibroids or leiomyomas are benign uterine neoplasms that arise from the smooth-muscle tissue. They constitute the most common tumor in women, being present in 20-40% of women of reproductive age. Ulipristal acetate a selective progesterone receptor modulator, is a new effective option for medical management of symptomatic uterine fibroids in women of reproductive age.

**Aim:** The purpose of the study was to study the efficacy of ulipristal acetate for treatment of symptomatic uterine fibroids.

### **Objectives:**

- To evaluate improvement in symptoms of menorrhagia and dysmenorrhea in women with fibroids after Ulipristal treatment
- To evaluate reduction in size of fibroid by USG measurements after Ulipristal treatment.
- 3. Increase in haemoglobin of anemic women at the end of Ulipristal treatment course
- 4. Assessment of adverse event/side effects.

**Study Design:** Hospital based observational analytical study/open labeled uncontrolled clinical trial with prospective data collection.

Setting: This study was conducted in Asian Institute Of Medical Sciences, Faridabad Methods: Women with of uterine fibroid associated symptom were included in the study after obtaining written informed consent.women were administered Ulipristal(5mg) starting from first

day of menstrual cycle daily for 90 days and followed up monthly for a period of 6 months, **Result:** 90 women were selected for the study out of which 12 dropped out and 2 women got operated in view of increase in size of fibroid and heavy bleeding. During the course of treatment amenorrhoea was achieved in 72 out of 78 patients (92.3%). Dysmenorrhoea was relieved in 47.8% of women,with a much higher relief in menstrual blood loss,94.6% as per PBAC score. The mean volume of the dominant fibroid prior to treatment was 194.29 cc and decreased to 141.53cc after three month treatment period indicating significantly lower volume after treatment. The mean haemoglobin level increased from an initial level of 9.8g/dl(6.7-13g/dl) to 12.7g/dl(10 -13.8g/dl) after three months of ulipristal acetate therapy. No major side effects of the drugs were noticed during the course of treatment.

**Conclusions:** Three months of ulipristal acetate therapy causes significant reduction in uterine bleeding, fibroid volume with improvement of haemoglobin level without any significant side effect.

Copyright©2019 Anita Kant et al. This is an open access article distributed under the Creative Commons Attribution License, which permits unrestricted use, distribution, and reproduction in any medium, provided the original work is properly cited.

## INTRODUCTION

Uterine fibroids or leiomyomas are benign uterine neoplasm that arise from the smooth- muscle cells. They constitute the most common tumor in women being present in 20-40% of women of reproductive age <sup>(1,2)</sup>. Although majority are asymptomatic but they can cause a magnitude of symptoms. The most common symptom being menorrhagia which can lead to iron-deficiency anemia and chronic fatigue<sup>(3)</sup>, that may not be adequately controlled with iron supplementation alone<sup>(4,6)</sup>.

\*Corresponding author: Anita Kant

Department of Obstetrics and Gynaecology, Asian Institute of medical sciences, Faridabad Pharmacy, 121002 Other symptoms include pelvic pain, dysmenorrhea, pressure effects ,which may adversely affect quality of life and fertility. (7-10) 53.7% women with fibroids reported a dramatic decline in their quality of life and work productivity (11).

Management strategies are usually individualized based on the severity of the symptoms, the size and location of the fibroid the patient's desire for future fertility, the patient's age and it's chronological proximity to menopause. (10)

Surgical intervention has historically been the mainstay of fibroid treatment and include abdominal hysterectomy, conventional abdominal myomectomy and the radiological interventions like uterine artery embolisation (UAE). Hysterectomy is unacceptable to women wishing to

retain their fertility potential while other surgical modalities require skill and are associated with high rate of morbidity and mortality. (12)

There is there for a need for medical therapy that has efficacy equivalent or superior to surgery; does not interfere with reproduction, has minimal side effects and is relatively cheap.<sup>(12)</sup>

Selective progesterone receptor modulators (SPRMs) are a relatively new class of synthetic ligands with tissue selective effects of mixed agonist and antagonist activity. (13)

acetate Ulipristal is an orally synthetic SPRM, characterized by a tissue specific partial progesterone antagonist effect. Ulipristal acetate as a progesterone antagonist inhibits the proliferation of leiomyoma cells and induces apoptosis by increasing cleaved caspase-3 expression and decreasing BCL-2 expression.Moreover Ulipristal acetate down regulates the expression of angiogenic growth factors Thus Ulipristal suppresses neo-vascularization, cell proliferation and survival in leiomyoma cells only but not in normal myometrial cells. Additionally Ulipristal acetate may impair fibroid tissue integrity by reducing the deposition of collagen in the extracellular spaces (14-16).

Besides, it acts on the hypothalamic-pitutary-ovarian axis there by inhibiting or delaying (14,75) ovulation and inducing amenorrhoea. Thus it represents a promising new option for the pre-surgical medical treatment of uterine fibroids.

## **METHODOLOGY**

Necessary approval from the institutional ethical committee was obtained before initiating the study. The study was Hospital based observational analytical study, open labeled uncontrolled clinical trial with prospective data collection study conducted among women who conformed to the specified inclusion and exclusion criteria.

# Inclusion Criteria

- Age >18yrs
- Diagnosed and radiologically confirmed cases of uterine fibroids
- BMI 18-40kg/m2
- Symptomatic cases with menorrhagia or dysmenorrhoea/pressure symptoms.
- Fibroid size >3cm<12cm
- Fibroid related anemia Hb<10gm/dl

#### **Exclusion Criteria**

- Pregnancy
- Fibroid size to >12cm or <3cm
- Malignancy
- Submucosal fibroid
- Hypersensitivity to ulipristal acetate
- Renal hepatic insufficiency

**Study Procedure:** Women were included in the study after written informed consent and were subjected to detailed history taking and clinical examination. An ultrasound evaluation of the pelvic organ and routine investigation was performed in all the participants of the study at the begining of the therapy

Ulipristal 5 mg daily was started during first week of a menstrual cycle, for 90 days. The study group was followed in outpatient for clinical monitoring. At the end of the study subjects were enquired about the symptoms and assessment of fibroid size by usg tvs and increase in haemoglobin level.

# **RESULTS**

90 women were included in the study out of which 12 dropped out and 2 women got operated in view of heavy bleeding. During the course of treatment complete cessation of menstrual bleeding was observed in 72 out of 78 treated patients (92.3%) [fig 1].

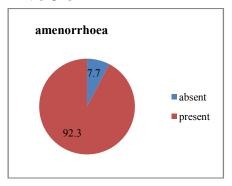


Fig 1

71.7%(56 out of 78) of women had menorrhagia(PBAC score >100) prior to the onset of treatment and 53 patients out of 56(94.6%) had significant reduction in uterine bleeding after three months of ulipristal acetate treatment Pain associated with fibroids persisted in 13 out of 51 patients who complained of dysmenorrhoea (47.4% decrease)

Table 1 Relief in Dysmenorrhoea

Dysmenorrhoea	Frequency	Percent
No relief	13	25.5
Relief	38	74.5
Total	51	100

The mean volume of the dominant fibroid prior to treatment was 194.29 cc and decreased to 141.53cc after three month treatment period, indicating significantly lower volume(P<0.005) after treatment [fig2].

Fibroid volume and size was assessed in following USG TVS.

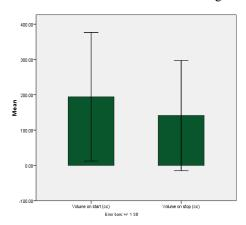


Fig 2 Fibroid volume and size as assessed by TVS

The mean haemoglobin concentration prior to treatment was 9.8g/dl(6.7-13g/dl) in our group and after 90 days of treatment with ulipristal acetate rose to 12.7g/dl(10 -13.8g/dl). Comparision of haemoglobin level before and after study

(total 2)

Hemoglobin (gm%)	Number of women Number of women before study after treatment	
Normal (>11)	26	34
Mild(10-11)	17	29
Moderate (7-10)	32	15
Severe (4-7)	3	0
Very severe(<4)	0	0

No major side effects of the drugs were noticed during the course of treatment.1.3% of women (1 out of 78) complained of headache or breast tenderness[fig 3].

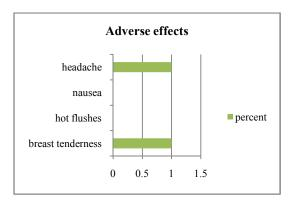


Fig 3

# **DISCUSSION**

In our study bleeding was controlled in 94.6% and there was significant shrinkage in size of fibroid.

J.Donnez et al.<sup>(2)</sup> in 2012 reported that treatment with ulipristal acetate 5mg or 10mg for 13 weeks controls excessive bleeding and reduce fibroid volume.

In PEARL II <sup>(17)</sup> after 13 weeks uterine bleeding was controlled in 89-98% and volume shrinkage from baseline was (-37.7 to -5.6%). Most common side effect in their study was headache, pain/discomfort in breast and hot flushes.

Slawomir et al. in 2014 in their study reported a 45.6% mean decrease in fibroid volume, cessation of menses in 77% and mean haemoglobin increased from 10.1g/dl (prior to UPA) to 12.6g/dl after 12 weeks of UPA therapy. (18)

In our study the increase in mean haemoglobin concentration was from 9.8g/dl to 12.7~g/dl at the end of 90~days of treatment .

#### CONCLUSION

Ulipristal acetate 5mg/day for 90 days may be a good option for women with symptomatic uterine fibroids. However, more studies preferably in Indian scenario are required before the safety of this drug can be fully established.

#### References

 D. D. Baird, D. B. Dunson, M. C. Hill, D. Cousins, and J. M. Schectman, "High cumulative incidence of uterine leiomyoma in black and white women: ultrasound evidence," American Journal of Obstetrics and Gynecology, vol. 188, no. 1, pp. 100–107, 2003.

- 2. J. Donnez, T. F. Tatarchuk, P. Bouchard et al., "Ulipristal acetate versus placebo for fibroid treatment before surgery," The New England Journal of Medicine, vol. 366, no. 5, pp. 409–420, 2012.
- 3. Evans P, Brunsell S. Uterine fibroid tumors: diagnosis and treatment. Am Fam Physician 2007; 75:1503-1508
- 4. Marret H, Fauconnier A, Chabbert-Buffet N, et al. Clinical practice guidelines on menorrhagia: management of abnormal uterine bleeding before menopause. Eur J Obstet Gynecol Reprod Biol 2010; 152:133-137
- Van Voorhis B. A 41-year-old woman with menorrhagia, anemia, and fibroids: review of treatment of uterine fibroids. JAMA 2009;301:82-93
- 6. Collins J, Crosignani PG. Endometrial bleeding. Hum Reprod Update 2007;13:421-431
- 7. Practice Committee of American Society for Reproductive Medicine in collaboration with Society of Reproductive Surgeons. Myomas and reproductive function. Fertil Steril 2008;90:5 Suppl:S125-S130
- 8. Somigliana E, Vercellini P, Daguati R, Pasin R, De Giorgi O, Crosignani PG. Fibroids and female reproduction: a critical analysis of the evidence. Hum Reprod Update 2007;13:465-476
- Kolankaya A, Arici A. Myomas and assisted reproductive technologies: when and how to act. Obstet Gynecol Clin North Am 2006;33:145-152
- Donnez J, Jadoul P. What are the implications of myomas on fertility? A need for a debate? Hum Reprod 2002;17:1424-1430
- 11. Biglia N1, Carinelli S2, Maiorana A3, D'Alonzo M1, Lo Monte G4, Marci R4. Ulipristal Acetate: a novel pharmacological approach for the treatment of uterine fibroids. Drug Des Devel Ther. 2014 Feb 20;8:285-92.
- 12. Talaulikar VS1, Manyonda I. Progesterone and Progesterone receptor modulators in the management of symptomatic uterine fibroids. Eur J Obstet Gynecol Reprod Biol. 2012 Dec; 165(2):135-40
- 13. Whitaker LH, William AR, Critchley HO. Selective progesterone receptor modulators. Curr Opin Obstet Gynecol. 2014 Aug; 26(4):237-42
- 14. Spitz IM. Clinical utility of progesterone receptor modulators and their effect on the endometrium. Curr Opin Obstet Gynecol 2009; 21:318–24.
- 15. Ohara N, Xu Q, Matsuo H, Maruo T. Progesterone and progesterone receptor modulator in uterine leiomyoma growth. In: Maruo T, Mardon H, Stewart C, editors. Translational research in uterine biology. Amsterdam: Elsevier; 2008.
- Xu Q, Ohara N, Liu J, Amano M, Sitruk-Ware R, Yoshida S, et al. Progesterone receptor modulator CDB-2914 induces extracellular matrix metalloproteinase inducer in cultured human uterine leiomyoma cells. Mol Hum Reprod 2008;14:181–91.
- 17. Donnez J, Tomaszewski J, Vázquez F, Bouchard P, Lemieszczuk B, Baró F, et al; PEARL II Study Group. Ulipristal acetate versus leuprolide acetate for uterine fibroids. N Engl J Med 2012;366(5):421–32.
- 18. Slawomir woniak, Piotr Szkodziak, Piotr Czuczwar, Ewa Woniakowska, Maciej Paszkowski, Pawel Milart, Tomasz Paszkowski. The effect of Ulipristal Acetate treatment on symptomatic uterine fibroids within 12months follow-up. Prz Menopauzalny 2014;13(1):18-21

\*\*\*\*\*