# **International Journal of Current Advanced Research**

ISSN: O: 2319-6475, ISSN: P: 2319-6505, Impact Factor: SJIF: 5.995

Available Online at www.journalijcar.org

Volume 7; Issue 2(B); February 2018; Page No. 9699-9702

DOI: http://dx.doi.org/10.24327/ijcar.2018.9702.1615



# COMPARISON OF QUALITY OF LIFE IN WORKING AND NON-WORKING POST MENOPAUSAL FEMALES USING MENOPAUSAL RATING SCALE

Nikita Surendra Pratap Singh\*., Priyanka Honkalas and Ajay Kumar

DPO'S NETT College of Physiotherapy Thane (west)

#### ARTICLE INFO

#### Article History:

Received 19<sup>th</sup> November, 2017 Received in revised form 5<sup>th</sup> December, 2017 Accepted 3<sup>rd</sup> January, 2018 Published online 28<sup>th</sup> February, 2018

#### Key words:

Quality of life, MRS, Menopause.

### ABSTRACT

**Objective:** To compare health related quality of life in working and non working post menopausal females using menopausal rating scale.

**Background:** Menopause means permanent cessation of menstruation at the end of reproductive life due to loss of ovarian follicular activity. Age of menopause ranges between 45-55 years of age average being 50 years. Menopause is a part of critical phases of a women life which characterizes the transition from fertility to infertility. MRS is a health related quality of life scale used to assess menopausal symptoms. It was developed with an aim of establishing an instrument to measure QOL that can be easily completed by women. QOL is the general well being of individual societies outlining the positive and negative features of life.

**Methodology:** 60 women who willingly participated were taken as subjects for this study. Before starting the study, a written informed consent was taken from the selected participants in the language best understood by them. The women were separated into two different categories based on their history; working post-menopausal women and non-working post-menopausal women. The self administered scale, The Menopause rating scale was then administered to all the participants from both the categories to determine the effect on quality of life due to post-menopause. The data was collected. The score was noted and recorded. Data was analysed using statistical test.

**Result and Conculsion:** Total score was calculated and the results were interpreted. The results showed that there was significant difference between the QOL in working and non working post menopausal females with the psychological domain more affected in working population and the other two domains in non working population than the working ones.

Copyright©2018 Nikita Surendra Pratap Singh et al. This is an open access article distributed under the Creative Commons Attribution License, which permits unrestricted use, distribution, and reproduction in any medium, provided the original work is properly cited.

#### INTRODUCTION

Menopause means permanent cessation of menstruation at the end of the reproductive life due to loss of ovarian follicular activity. Age at which menopause occurs is genetically predetermined. The age of menopause ranges between 45-55 years of age average being 50 years. Menopausal symptoms are vasomotor, genital and urinary, psychological and health hazards. [3]

Menopause is part of the critical phases of a woman's life, which characterizes the transition from fertility to infertility. Menopause is inevitable and goes back to the early history of human creation. Its occurrence in women has been associated with different cultural, economic, and religious attitudes. According to the World Health Organization (WHO), menopause is the actual cessation of menstruation for at least 12 months due to loss of ovarian follicular activity.

\*Corresponding author: Nikita Surendra Pratap Singh DPO'S NETT College of Physiotherapy Thane (west) Menopause is held between the ages of 40 and 60 years and on average at the age of 51 years. With increased longevity, women spend about one third of their life in the postmenopausal period. Menopause is followed by endocrine, physical, and mental disorders and can last for several years. [9] Menopause is a point in time and not a process. It is the time point in at which a woman's last period ends. Of course, a woman will not know when that time in point has occured until she has been 12 consecutive months without a period. The symptoms of menopause, on the other hand, may begin years before the actual menopause occurs and may persist for some years afterwards as well<sup>[15]</sup>

Due to aging, in many cases menopause causes the start or aggravation of underlying diseases such as diabetes, osteoporosis, cardiovascular diseases, atherosclerosis, respiratory diseases, musculoskeletal disorders, and reduced physical activity, which are further complicated along with the changes in social status, leaving home by the children, birth of grandchildren, and the death of parents. Given the different roles of omen as a mother and wife, all of these complications affect the QOL of women and their family members,

especially their spouse. Due to aging, the husband has the same physical and psychological conditions.<sup>[14]</sup>

Some women have severe symptoms that greatly affect their personal and social functioning, and quality of life. Vasomotor symptoms, are common physical conditions experienced by midlife women in the transition through menopause and early menopause. Psychological symptoms associated with menopause include fatigue, irritability, and anxiety. Some symptoms associated with changing hormone levels are directly linked with estrogen depletion. Hot flashes, night sweats, and vaginal atrophy resulting in vaginal dryness are correlated with changing levels of sex hormones. Other symptoms, such as sleep disturbances, fatigue, anxiety, and weight gain, although common to the experience of menopause, are multi factorial in cause and occur in nonpostmenopausal women as well. Studies find that most women experience at least one or more of these symptoms as they transition through the postmenopausal stage of life. [10]

## Menopause Rating Scale

The Menopause Rating Scale (MRS) is a health-related quality of life scale (HRQOL) and was developed in response to the lack of standardized scales to measure the severity of aging-symptoms and their impact on the HRQOL in the early 1990s. Actually, the first version of the MRS was to be filled out by the treating physician but methodological critics lead to a new scale which can easily be completed by *women*, not by their physician.

The MRS was developed and validated some years ago (5–8) aiming at establishing an instrument to measure HRQOL that can easily be completed by *women*. The aims of the MRS were to enable comparisons of the symptoms of aging between groups of women under different conditions, to compare severity of symptoms over time, and to measure changes preand post-treatment. <sup>[8]</sup>

### Health Related Quality of Life

Quality of life (QOL) is the general well-being of individuals and societies, outlining negative and positive features of life. It observes life satisfaction, including everything from physical health, family, education, employment, wealth, religious beliefs, finance and the environment.

QOL has a wide range of contexts, including the fields of international development, healthcare, politics and employment. It is important not to mix up the concept of QOL with a more recent growing area of health related QOL. The WHOQOL assesses individuals' perception of their position in life in the context of the culture and value systems in which they live and in relation to their goals, expectations, standards and concerns. It has been developed collaboratively in several culturally diverse centres over four years. Piloting of the WHOQOL on some 4500 respondents in 15 cultural settings has been completed. On the basis of this data the revised WHOQOL Field Trial Form has been finalized, and field testing is currently in progress. The WHOQOL produces a multi-dimensional profile of scores across six domains and 24 sub-domains of quality of life. [2]

# **MATERIAL AND METHOD**

Study Design

Type of study: Cross sectional, comparative study.

**Duration of study**: 1 year. **Place of study**: Metropolitan city

Study Design

Sample size: 60

Sample population: - Working and non-working

postmenopausal women. **Sampling**: Convenient.

#### Selection Criteria

#### Inclusion criteria

- 1. Post menopausal women willing to participate.
- Working and non-working women with cessation of menstruation atleast 12 months ago.
- 3. Women within the age group 50-60 years.

#### Exclusion criteria

- 1. Women undergone hysterectomy.
- 2. Neurological condition.
- 3. Women on hormone replacement therapy.
- 4. Recent fractures less than 6 months.
- 5. Women with anti-anxiety, anti-depression, sleeping pills.
- 6. Women with cardiovascular disease

#### Material Used

Pen /Pencil

Paper

A valid and standardized menopause rating scale

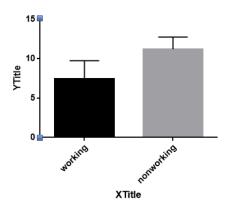
#### **Procedure**

Women were screened as per the inclusion criteria. Selection of sample size was convenient sampling method. Before starting the study, a written informed consent was taken from the selected participants in the language best understood by them. The women were separated into two different categories based on their history; working post-menopausal women and non-working post-menopausal women. The self administered scale, The Menopause rating scale was then administered to all the participants from both the categories to determine the effect on quality of life due to post-menopause. The data was collected. The score was noted and recorded. Data was analysed using statistical test.

## **RESULTS**

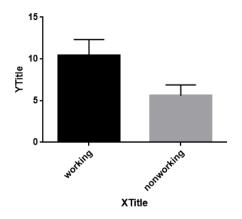
class	average	median	Coeffecient of variation
working	9.68	9.5	0.2831938
Non working	22.15	22.5	0.1465776

Domain Somatic



P value= 0.0153

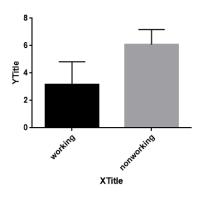
**Graph** Domain Somatic Domain Psychological



P value=0.0146

Graph Domain Psychological

Domain Urogenital



P value=0.0096

Graph Domain Urogenital

## **DISCUSSION**

The purpose of the study was to compare the quality of life in working and non working postmenopausal females within age group of 50-60 years. The need of the study was the dearth of literature in this field and also to find out the population with more affected quality of life. The study was done in a metropolitan city with sample size of 60 women with post menopause. Informed consent was taken and women who were

willing to participate were provided with menopausal rating scale. The data was analyzed using unpaired t-test.

Menopausal Rating Scale is a health related quality of life scale which is widely used for screening menopausal symptoms. It basically consists of eleven items which are divided into three domains (psychological, somatic & urogenital).

The average age of menopause in the metropolitan city females under this study was found to be 48+\_2.3 yrs. Based on this; we selected participants who underwent menopause at least one year ago and on the basis of inclusion and exclusion criteria. We hypothesized that there will be significant difference in quality of life in both the selected population.

In this study we observed that the psychological component was affected more in working females than in working females. The other two domains were affected more in non working population. In this study we observed that most of the non working females mostly had a sedentary lifestyle whereas very few females were indulged in yoga and other activities. Due to lack of physical activities in most of the non working population the somatic and urogenital component is affected more as compared to working one. In our study it is also observed that most of the working females experienced a lot of stress towards personal and professional life. The incidence of menopausal symptoms is influenced by stress and many other parameters (nisar and sohoo *et al.*2010). It is also observed that somatic and urogenital component were better in working population.

Physically active lifestyle can reduce the perceived intensity of menopausal symptoms.(s ebusky and E Mc auley *et al.*2009). Recently it has been confirmed in the studies which evaluate the effects of exercise programs which contain aerobic and muscle strength training attempts has positive effects on body composition of post menopausal women(J.M. Jakicic and B.H. Maulus *et al.*2008)<sup>[7]</sup>.

# CONCLUSION

This study concluded that there is significant difference between the quality of life in working and non-working post menopausal females. The psychological domain was affected much in working females whereas the other two domains were affected in non-working females.

#### Limitations

- 1. Limitation is small sample size and also the age group.
- 2. Suggestion is population should be specified.

#### Aknowledgment

It's my great pleasure and privilege to express my deep-felt gratitude to our respected Principal Sir Dr. Ajay Kumar and Guide-Dr. Priyanka Honkalas who immensely helped me and rendered their advice, precious time, constant encouragement, knowledge and relevant information regarding my study and whose suggestions and guidance has enlightened me on this subject.

## References

 Alvaro Monterrosa et al, Increased Menopausal Symptoms among Afro-Colombian Women With The Menopause Rating Scale, June 2000.

- Anna Olesik, Paul Lips, Alison Dawson, Michael E. Minshall, Health Related quality of Life in Post Menopausal Women, July 2000.
- 3. D.C Dutta. Textbook of Gynaecology. Calcutta. New Central Book Agency. 1989.
- 4. Edel Daly *et al*, Measuring The Impact Of Menopausal Symptoms On Quality Of Life, BM 1993, 307:836-40.
- 5. Helene Ekstrom *et al*, Quality Of Life And Hormone Therapy In Women Before And After Menopause, 2000, ISSN 0281-3432 18:115-121.
- 6. H.P.G. Schneidar *et al*, The Menopause rating Scale: Comparison With Kupperman Index And The Quality Of Life Scale *SF-36*, Vol 3, 2000.
- 7. J.M. Jakicic, B.H. Marcus *et al*, Effect Of Exercise on a 24-month weight loss maintenance in over weight women, Archives of internal medicine, Vol. 168, No. 14, pp. 1550-1559, 2008.
- 8. Lothar AJ Heinemann, Peter Potthoff and Hermann PG Schneider, *International versions of the Menopause Rating Scale (MRS)*, July 2003.
- 9. Mina Shirvani, Mohammad Heidari, Quality of Life in Postmenopausal Female Members and Non-members of the Elderly Support Association, 2016.

- 10. Mohamed HA et al. Int J Reprod Contracept Obstet Gynecol, International Journal of Reproduction, Contraception, Obstetrics and Gynecology, September 2014 3(3):552-561.
- 11. Nancy E. Avis *et al*, Quality Of Life Among Younger Women With Breast Cancer, *Journal Of Clinical Oncology*, May 2000.
- 12. Perez Lopez *et al*, Resilience, Depressed Mood And Menopausal Symptoms In Post Menopausal Women, *The Journal of the North American Menopause Society*, Vol 21, No 2, pp, 159-164.
- 13. Peter Chedraui *et al*, Assessing Menopausal Symptoms Among Healthy Middle-Aged Women WithThe Menopause Rating Scale, January 2007.
- 14. Sakineh Mohammadalizadeh Charandabi, Nazanin Rezaei, Sevil Hakimi, Ali Montazeri, Safoura Taheri, Hamid Taghinejad, Kourosh Sayehmiri, *Quality of* Life of Postmenopausal Women and Their Spouses: A Community-Based Study, 2015.
- 15. Syed Alwi Syed Abdul Rahman, Siti Rubiah Zainudin, Varna Lee kar Mun, Assessment of Menopausal Symptoms using Modified Menopause Rating Scale among Middle aged Women in Kuching, Sarawak, Malaysia, 2010.

#### How to cite this article:

Nikita Surendra Pratap Singh *et al* (2018) 'Comparison of Quality of Life in Working and Non-Working Post Menopausal Females Using Menopausal Rating Scale', *International Journal of Current Advanced Research*, 07(2), pp. 9699-9702. DOI: http://dx.doi.org/10.24327/ijcar.2018.9702.1615

\*\*\*\*\*