International Journal of Current Advanced Research

ISSN: O: 2319-6475, ISSN: P: 2319-6505, Impact Factor: SJIF: 5.995 Available Online at www.journalijcar.org Volume 7; Issue 1(K); January 2018; Page No. 9518-9521 DOI: http://dx.doi.org/10.24327/ijcar.2018.9521.1576



NUMERICAL STUDY OF EFFECTIVE THERMAL CONDUTIVITIES OF ALUMINIUM PARTICULATE REINFORCED EPOXY MATRIX COMPOSITES USING FEA

Adinarayana G¹., Sambasivarao G² and Supriya K³

¹Department of Mechanical Engineering, Amrita Sai Institute of Science & Technology, Paritala, A.P., INDIA ²C.R.REDDY. College of Engineering, Eluru, INDIA ³Department of Mechanical Engineering, DVR &Dr HS MIC College of Technology, Kanchikacharla, A.P., INDIA

ARTICLE INFO	ABSTRACT
<i>Article History:</i> Received 10 th October, 2017 Received in revised form 9 th November, 2017 Accepted 6 th December, 2017 Published online 28 th January, 2018	In this present article to calculate the Aluminum (Al) particulates reinforced epoxy composite of thermal conductivity experimentally and analytically. Measured thermal conductivity of the aluminum particulate strengthened epoxy composites with different particulate concentrations 2.5 weight %, 5 weight % and 7.5 weight % of Al in epoxy resin ANSYS APDL 17.2 software is used. Observations can be made that with 2.5% weight thermal conductivity has improved by around 1.4%, while with 5 weight % the thermal conductivity has improved by around 11.5% and with 7.5% weight thermal conductivity
Key words:	has improved by around 17% which is substantially higher than epoxy lattice. The
Effective Thermal Conductivity, Epoxy Resin, Finite Element Analysis, ANSYS.	conductivity values obtained with the investigative ones compared with FEM results. The FEM results reasonable agreement with experimental results.

Copyright©2018 Adinarayana G., Sambasivarao G and Supriya K. This is an open access article distributed under the Creative Commons Attribution License, which permits unrestricted use, distribution, and reproduction in any medium, provided the original work is properly cited.

INTRODUCTION

The form of fiber or particles are incorporated in the other phase called the matrix phase and the incorporated phase is called reinforcing phase. The combination of these two phases is called composite materials. The presence of fibers or particles embedded in composite improves its thermal and mechanical properties the primary function of the matrix is to protect the reinforcing material from mechanical and environmental damage and transfer stress to them.In a composite material matrix material and reinforcing material are insoluble in each other. Present days Composite materials are fascinating to manufacture because of good electrical and thermal properties, simplicity of creation and high strength to light weight proportion contrasted with metals to determine possible properties. Presently a days Composite materials are fascinating to manufacture because of good electrical and warm properties, simplicity of creation and high quality to weight proportion contrasted with metals. To ascertain viable properties.

METHODOLOGY

Materials

Table 1 material properties

Materials	Epoxy (Matrix)	Aluminium (Filler)
Density (g/cc)	1.1	2.7
Thermal conductivity (W/m-K)	0.363	250

*Corresponding author: Adinarayana G

Department of Mechanical Engineering, Amrita Sai Institute of Science & Technology, Paritala, A.P., INDIA

Table 2 composition of composites

Sample	Composition (Al filled Epoxy)
1	Epoxy+0 wt% (0 vol%) filler
2	Epoxy+2.5wt% (1.04 vol%) filler
3	Epoxy+5wt% (2.10 vol%) filler
4	Epoxy+7.5 wt% (3.31 vol%) filler

Composite Material Density

1	
$\rho_{\rm c} = \frac{1}{\left\{ \left(\frac{Wf}{\rho f}\right) + \left(\frac{Wm}{\rho m}\right) \right\}}$	[1]
Where	
ρc =density of composite	
Wf = weight of the filler material	
$\rho f = density of the filler material$	
Wm = weight of matrix material	
Pm =density of the matrix material	

Table 3 Designation and Composition of Composites

Sample	Composition	Density of composite (g/cc)
1	Epoxy+0 wt% (0 vol%) filler	1.1
2	Epoxy+2.5wt% (1.04 vol%) filler	1.11654
3	Epoxy+5wt% (2.10 vol%) filler	1.13359
4	Epoxy+7.5 wt% (3.31 vol%) filler	1.15116

Effective Thermal Conductivity of the Composite

For the parallel conduction model $K_e = (1-v) k_f + v k_m$ [2]

Where K_e=effective thermal conductivity of the composite V=volume fraction K_f=thermal conductivity of filler K_m =thermal conductivity of matrix

For the series conduction model

$\frac{1}{Ke} = \frac{1-v}{kf} + \frac{v}{km}$	[3]
ne kj	

Fabrication of Composite Specimens

The hand lay-up technique is used to prepare the 4 types of composites with the same filler of changed weight fractions. The weight percentage of Epoxy, hardener and metallic filler Aluminium Particles are used.

Primarily the filler materials in powder form are patched before collaborating with the epoxy resin for the removal of moisture, before the adding of hardener the fillers are mixed with epoxy resin and it is stirred manually using a mechanical stirrer. This mixer is coated on the work side of the mold and poured into the mold. This procedure is continued until and then moulds are cured for at least 72 hours at room temperature.

Design and Analysis

Basic Steps in FEA

Preferences

Problem definition.

Preprocessor

- Select the element type.
- Material properties.
- Modelling.
- Meshing. •

Solution

- Define loads. •
- Solve.

Postprocessor

- Plot results
- To get required values.

The division of the domain into the number of elements is called as parts.




Fig FEM Model

The elements are three types they are 1-D,2-D and 3-D,the element having only length and no shape is a 1-D problem. If the problem having length and also shape is called the 2-D problem e. x. triangles, rectangles, and quadrilateral are the 2-D problems. The 2-D problems having curved or straight boundaries. For 3-D problems, parallelepiped and tetrahedron shapes having straight or curved surfaces. A domain of the problem divided into the number of elements is called mesh.

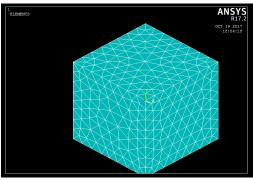

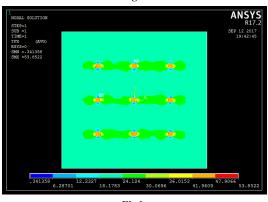


Fig FEM Model (Meshing)







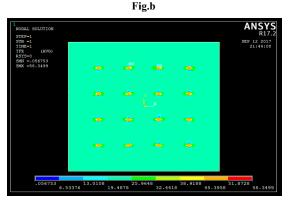


Fig c

Fig X component of heat flux for typical 2-D circles-in-square models with particle concentration of aluminum powder (a) 2.5 wt% (b) 5 wt% and (c) 7.5 wt% respectively

RESULTS AND DISCUSSION

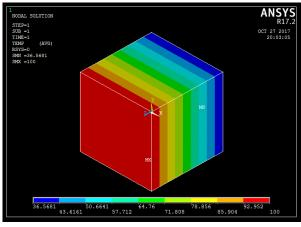


Fig a

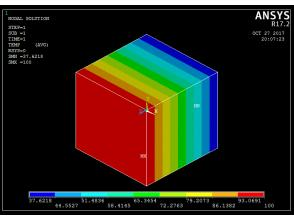
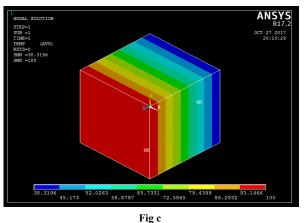
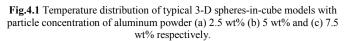


Fig b





These temperatures are obtained with the help of finiteelement program package ANSYS.

Table 1 Thermal conductivity for composites obtained from FEA and Experimental

Sample	Al Content (wt %)	Effective thermal conductivity of composites K _{ef} (W/m-K)	
		Experimental	FEA Values
1	0	0.363	0.363
2	2.5	0.372	0.3771
3	5	0.382	0.4257
4	7.5	0.392	0.4588

 Table 2 Percentage errors w.r.t analytical value

	Al	
Sample	Content (wt %)	Error (%)
1	2.5	0.51
2	5	4.37
3	7.5	6.68

The particulate concentrations of composites 2.5, 5, and 7.5 wt% for obtaining the temperature profiles from ANSYS are presented in Figure.1,2. The effective thermal conductivity of epoxy resin is enhanced by Al particulate reinforced.The thermal conductivity improved by about 11.5% and 17% with the addition of 5 wt% and 7.5 wt % w.r.t epoxy .The FEM results are reasonable agreement with experimental results.

Graph

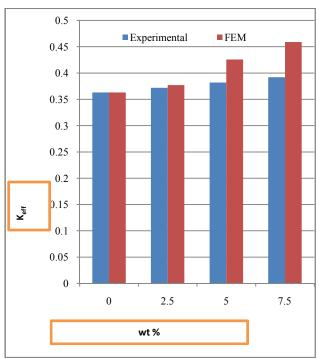


Figure 4.2 Comparison between experimental and FEA

CONCLUSIONS

To determine effective thermal conductivity of composite with different weight fractions can be gainfully employed in finite element analysis.

Comparison of the effective thermal conductivity obtained by experimental and finite element analysis shows reasonable agreement. Change in weight fraction of Al fillers has a significant effect on thermal conductivity.

Thermal conductivity of Al filled epoxy composite improves comparison with epoxy resin. The thermal conductivity of the composite (with the addition of 7.5 wt% of Al) improves by about 17% with respect to neat epoxy resin.

The applications of Al filled epoxy composites are thermal interface material, electronic packages etc.

References

1. Eduardo S. Nascimento, Manuel E. Cruz, Julián Bravo-Castillero, Calculation of the effective thermal conductivity of multiscale ordered arrays based on reiterating homogenization theory and analytical formulae; *International Journal of Engineering Science* 119 (2017) 205-216.

- 2. Liao Pan, Jun Wang, Lixin Lu, Xiaolin Qiu,Modeling the effective thermal conductivity for disperse systems with high solid mass fractions; *International Journal of Heat and Mass Transfer* 97 (2016) 719-724.
- 3. Qian L, Pang X, Zhou J, Yang J, Lin S, Hui D, Theoretical model and finite element simulation on the effective thermal conductivity of particulate composite materials, Composites Part B (2016).
- 4. Jian-Jun Gou, Yan-Jun Dai, Shuguang Li, Wen-Quan Tao, Numerical study of effective thermal conductivities of plain woven composites by unit cells of different sizes; *International Journal of Heat and Mass Transfer* 91 (2015) 829-840.
- 5. Debasmita Mishra, Lucy Mohapatra, Alok Satapathy and Amar Patnaik,Determination of Thermal Conductivity of Polymer Composites Filled with Solid Glass Beads;*International Conference on Advancement in Polymeric Materials March* 25th to 27th, 2011.

- 6. F. Ma, P. Zhang, Z.Z. Xia, M. Li, How to enhance the effective thermal conductivity of composite material based on optimization method? *Energy* xxx (2015) 1-12.
- S. Irfan Sadaq, Dr. N. Seetharamaiah, J. Dhanraj Pamar, Afroz Mehar, Characterization and Mechanical Behavior of Composite Material Using FEA; *International Journal of Engineering Research*, Volume No.2, Issue No.2, 01 April 2013, pp: 125-131.
- 8. F. Gore, S. Corasaniti, Effective thermal conductivity of composites; *International Journal of Heat and Mass Transfer* 77 (2014) 653-661.
- 9. Akhtar MW, Lee YS, Yoo DJ, Kim JS, Aluminagraphene hybrid filled epoxy composite: Quantitative validation and enhanced thermal conductivity, Composites Part B (2017).
- 10. Jianfeng Wang, James K. Carson, Mike F. North, Donald J. Cleland, A new approach to modelling the effective thermal conductivity of heterogeneous materials, *International Journal of Heat and Mass Transfer* 49 (2006) 3075-3083.

How to cite this article:

Adinarayana G *et al* (2018) 'Numerical Study of Effective Thermal Condutivities of Aluminium Particulate Reinforced Epoxy Matrix Composites Using Fea', *International Journal of Current Advanced Research*, 07(1), pp. 9518-9521. DOI: http://dx.doi.org/10.24327/ijcar.2018.9521.1576
